# AliMed BARIATRIC NEEDS!



# ■ Help maintain hip precautions

# **HipMode™ Bariatric Commodes**

10° forward slope helps reduce risk of hip replacement dislocation by allowing greater hip extension. Extra wide for comfort and support for larger patients and to accommodate wound dressings, etc. Sturdy steel-frame construction with extra-wide seat.

Seat: 17"W x 21"D  $\bullet$  Opening: 8½"W x 12"D  $\bullet$  Seat height: 19"-23" • Width between arms: 23" (front), 17½" (rear) • Front of seat to backrest: 22"D • 1" Tuff-Coat® steel tubular frame • 500-lb. capacity • 17 lbs.

Oversized



# drive

# ■ Oversized bench seat

Heavy-Duty Drop-Arm Commodes have a 1,000-lb. capacity. Drop-arm mechanism for safe transfers. Padded seat, back, and arms for comfort. Includes commode bucket and cover

40"W x 21"H • Seat: 36"W x 21"D • Opening: 81/2"W x 12"D • Width between arms: 36½" • Steel • 1,000-lb. capacity • 49 lbs. • Limited lifetime warranty

Oversized



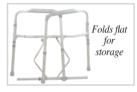
# ■ High weight capacity, folds for storage, extra width

Bariatric Folding Commodes Pail and cover. Deeper seat depth.

31¾"W x 15½"-22"H • Seat: 13¾"W x 16½"D • Width between arms: 24" • Plastic armrests • Assembled • 12-qt. pail included • 650-lb. capacity • 19 lbs. Limited lifetime warranty

¥70197*	BARIATRIC
¥75 5622**	2/cs

\*Additional freight charges apply if shipped by air.





650



# ■ Bigger, stronger toilet seat

Big John Commode Chairs Comfortable toileting option with oversized toilet seat for plussized patients. Perfect for bedside use or use over toilets for a height boost as needed. Stabilizing handles for easy transfers. Folds for easy storage and transport. Includes sanitary container and Big John Standard toilet seat.

Adjustable height: 19"-23" • Sturdy metal construction • Nonslip rubber feet • Easy installation in minutes

• 800-lb capacity

#71 3580





Self Wipe® Maintain your hygiene and your privacy. Easier than tongs. Press the release button on the end of the handle to discard the tissue

14¾"L

#82238	SELF WIPE	
#82 23805	5/cs	
#82 23810	10/cs	
#82 23810	10/cs	



# ■ Faster cleanup

CareBag® Bedpan Liners with super absorbent pads save time and costs of handling, cleaning, and disinfecting bed pans. Helps reduce the spread of infection such as Clostridium difficile, Norovirus, and VRE. Pad turns waste into gel in seconds. Odor is suppressed once green-friendly liner is sealed. Fits all bed pan sizes and shapes 20 liners/bx.

5-year shelf life • Liner: 24"W x 15"L with draw-string pull ties • Pad: 51/8"W x 97/8"L • 16-oz. absorption capacity

#71 2745	<b>BEDPAN LINER</b>
#71 274518	18 bx/cs





# ■ 24-oz. capacity

Sani-Bag+<sup>™</sup> Biodegradable Commode Liners help reduce the spread of infection. Waste is immediately gelled and odorneutralized. Liners good for three to five uses.

18" diameter • 24-oz. capacity

#79712	12/pk	
#79713	24/pk	
#79714	100/pk	
#79715*	200/pk	

\*Oversized



# ■ Drawstring pull ties for easy disposal

CareBag® Commode Liners with super absorbent pads keep commode pails from getting soiled, saving cleanup time. Helps reduce the spread of infection such as Clostridium difficile, Norovirus, and VRE. Pad turns waste into gel in seconds. Odor is suppressed once green-friendly liner is sealed. Fits all standard commode pails. 20 liners/box.

5-year shelf life • Liner: 201/2"W x 153/4"L with draw-string pull ties • Pad: 51/8"W x 97/8"L • 16-oz. absorption capacity

#71	2698	20/bx
#71	269818	18 bx/cs

# **Shower Aids**

#### ■ Easy to maneuver

**Extra-Wide Shower/Commodes** with removable, padded seat back and padded seat and arms. Larger rear wheels for easier transport. Swing-away footrests. **Commode Pail** sold separately below.

Overall: 30"W or 34"W x 34"H x 35"D • Seat: 22"W or 26"W x 21"H x 20"D • Back height from seat: 15" • Seat clearance over toilet: 19½"H • 6" front casters • Stainless steel • 600-lb. capacity • 77 lbs. • 6-month warranty on parts, 5 years on frame

#8678*	22"W	
#8679*	26"W	
#77266	7-QT. COMMODE PAIL	





#### HEALTHLINE.

# ■ High weight capacity

# **Bariatric Reclining Shower Commodes**

Five-position backrest and leg rest. Includes safety belt.

Overall: 24"W x 54½"H x 39½"D • Internal width: 21"

• Seat to floor: 23½" • 4" non-rust casters (2 locking) • Includes footrest • 450-lb. capacity • 7-qt. pail included

#72266

Specify Blue or Mauve (not shown). Ships freight.





### ■ Fits over toilet

# ConvaQuip Transport Shower Chairs

A full 29" between arms fits very large patients with room for bathing. Fits over 19" commodes. Optional **Safety Belt** also available.

Overall: 29"W x 35½"H x 21"D • Seat: 21"H x 16"D • Width between arms: 26" • Perineal opening: 8"W x 10"D • 1" anodized aluminum tubing with ½" inner liner • Rear-locking casters • 650-lb. capacity • 28 lbs.

#78402	w/BENCH SEAT	
#8668	w/STANDARD SEAT	
#78401	STANDARD SEAT w/PAIL	
#78409	OPTIONAL SAFETY BELT	
#78371	REPL. PAIL	

Oversized



### drive

#### ■ Reinforced frame

# **Deluxe Bariatric Bath Benches**

Drainage holes in seat reduce slipping.

Overall: 171/2"W x 171/4"D • Seat: 20"W x 12"D • Seat

height 14"-21" • 7.5 lbs. w/Back; 6 lbs. w/o Back • Rust-proof • Removable back • Aluminum frame

• 500-lb. capacity • Limited lifetime warranty

#71923 w/BACK	

Oversized



# Identify weight capacity at a glance

**Standardized Equipment Weight Capacity Labels** give quick recognition of the weight capacity of equipment, while maintaining patient dignity. These labels help facilities meet the criteria for SRC Centers of Excellence for Bariatric Centers.\* These 1½" x 1½" vinyl labels are printed in large type that can be easily seen from 6-8 feet away. Patient dignity is improved by subtly stating the weight capacity; 400-lb. capacity label shows an image of a bird and the number 40. Labels can be safely adhered to flat or curved surfaces on the following materials: **Wood**: Chairs, crutches, rehabilitation treatment tables, etc. **Metal**: Wheelchairs, walkers, canes, patient lifts, etc. **Plastic**: Patient shifters, transfer boards, etc. **Vinyl**: Wheelchairs, geri-chairs, etc. **Can be sprayed and wiped with disinfectant**. 175/pk—25 ea of 30, 40, 50, 60, 70, 80, 100.

#71 151

\*Surgical Review Corporation (SRC) requires that facilities have equipment available for morbidly obese patients and that all staff members can easily recognize the weight capacity for each piece of equipment.





# **Bed Safety**



Rail extends to floor for greater support

# ■ Mounts to frame

**Bariatric Bed Handles** mount directly to bed frame (metal bed frame required) for extra support and safety. Top of handle is approximately 23" above the mattress. Tool-free setup.

113/8"W • 600-lb. capacity • Made in USA

#8639

Additional freight charges apply if shipped by air.



# ■ For spring- or pan-style beds

**Transfer Handle Plus** is a security bed handle designed to easily attach on either spring- or pan-based hospital-style beds. **Single-Handle** or **Double-Handle** models. Meets FDA guidelines.

Adjustable height: 18"-22" in 1" increments • Locks at 45°, 90°, and 180° in either direction • Outside width: 55%" • Inside width: 37%" • Adjustable wrench required • 600-lb. capacity • Made in USA

#71 2423 SINGLE #71 2424\* DOUBLE

\*Additional freight charges apply if shipped by air.

# **Furnishings**



# ■ Oversized, 40"L

**Bariatric Overbed Tables** Oversized faux-cherry laminate tabletop with vinyl edge molding measures 18"W x 40"L to reach the center of most bariatric beds. Tabletop height can be raised or lowered between 28"-45" in 1" increments. Steel-welded frame and H-shaped base provide security and stability. Tabletop locks securely in place when height-adjustment handle is released. Table can be easily raised with slight upward pressure. Swivel casters provide easy maneuverability.

Adjustable height: 28"-45" • Tabletop: 18"W x 40"L • Steelwelded column w/H-shaped base • 1½" diam. swivel casters • 500-lb. capacity • Limited lifetime warranty #71938

Oversized



■ Anti-tip wide base

**Bariatric XL Safe Step Footstools** Allaluminum welded construction with powdercoat silver-tone finish. Anti-tip wide base with angled rubber leg tips. Anti-slip extra-large platform. Model without handrail is MRI-safe.

Platform: 15"W x 19"L x 8"H • Base: 25"L x 20"W

• 1,000-lb. capacity • Without Handrail: 6½ lbs.

• With Handrail: 36"H • 10½ lbs.

#71 1505 w/o HANDRAIL #71 1504 w/HANDRAIL

Oversized

# **Heel Suspension Boots**

# **SkiL**-Care

# ■ Cooling gel insert

Original Heel-Float™ floats heel and helps protect malleoli, foot, and lower leg while helping to prevent footdrop. Cooling gel insert. Cozy Cloth™ cover reduces shear and friction on bed sheets. Cloth barrier between straps and skin eliminate irritation at shin. Adjustable straps. Reusable, washable.

#50 3036



# PDAC APPROVED

### ■ Draw moisture away from skin

Bariatric Elevation Boots Heel is elevated by multiple layers of Vento Air fabric (a three-layer laminate with soft hydrophilic fabric top and bottom) underneath the calf. Readily wick away moisture while cushioning and promoting air circulation to help avoid skin maceration. Open heel promotes airflow and allows visualization of heel. Soft nylon exterior slides smoothly over bedsheets. Adjustable straps are soft against skin while Footdrop Strap aids in positioning. Offloading Boot relieves pressure on calf and ankle. Nonslip bottom. Not made with natural rubber latex.

Calf circumference: 20" • Boot height: 9"

#66514 ELEVATION BOOT W/FOOTDROP STRAP

#66516 OFFLOADING BOOT

Suggested code: A9283







# ■ Smooth interior helps minimize skin irritation

Heelift® Suspension Boots fully suspend heel using adjustable elevation pad, dispersing pressure over calf. Medical-grade foam. Smooth interior helps minimize skin irritation for extra-sensitive skin. Exterior fabric covering along back of leg moves easily on bed linens to aid in patient mobility. Air holes offer added ventilation. Two adjustable hook-and-loop straps.

Calf circumference: 12"-23" • 250-to 600-lb. capacity
• Machine-washable in net laundry bag (not included)

#66017 SUSPENSION BOOT #66 01706\* 6/cs

\*Additional freight charges apply if shipped by air.





# ■ Contains sanitized AG antimicrobial agent

**Heel-Up Foot Positioners** cradle foot and ankle while suspending heel for pressure relief. Foam cushioning protects calf, shin, malleoli, and forefoot areas. Distal end of calf pad is tapered to protect fragile Achilles area. Heel window allows air circulation and easy inspection.

Skin-friendly microsuede interior contains Sanitized® AG antimicrobial agent. Low-friction nylon exterior facilitates bed mobility and slides easily on bed linens to help maintain proper position. Water-resistant fabric is durable and machine-washable. Fits left or right.

Calf circumference: up to 23" • Width at heel: 5"

#65949 HEEL-UP #65 94906 6/cs

# **Patient Transfer**

# ■ Ergonomic hand holes for up to 600 lbs.

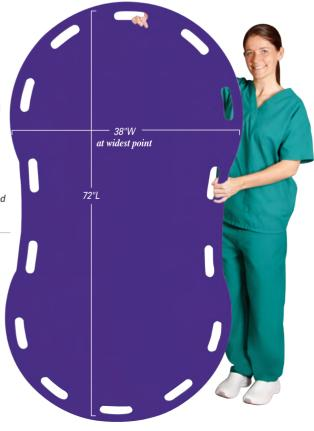
Bariatric Shifters Best option for lateral transfers of patients up to 600 lbs. Reduce caregiver back strain by minimizing friction on transfer services. Elongated hand-holds for secure grip. Flexible plastic is great for uneven services. We recommend using one caregiver per 100 lbs.

38"W x 72"L x % $\epsilon$ " thick • 600-lb. capacity • Clean with hospital-approved disinfectant • Purple

#93 5944

Ships freight.





# **Positioners**

# ■ Available in two lengths

Bariatric Bed Wedges are made with a higher-density foam to resist compression from larger patients. Choose between two sizes: 28"L Full-Size wedge for maximum positioning support, or 14"L Half-Size wedge to allow better air circulation to coccyx region and to aid in wound healing.

 $8\text{"W} \times 8\text{"H} \bullet \text{Up to 600-lb. capacity} \bullet \text{Wipeable vinyl covering}$ 

#82959\* 28"L

\*Additional freight charges apply if shipped by air.



# ■ Extra wide base

**Bariatric Bed Wedges** Wider than standard positioners to accommodate different size and weight-bearing specifications. Specially formulated foam comfortably supports, but reduces compression to prevent bottoming out. 26"W x 25"L x 8"H • Wipeable vinyl covering • 600-lb. capacity

#82956

Oversized



# **Rollators**



# ■ For your heaviest patients

#### **Bariatric Rollators**

Constructed of Tuff-Coat® steel tubing. 8" swivel casters with brake in front and 8" wheels in rear. Auto-retracting seat. Easy-operating hand brakes Dual safety releasing pin for folding. Angled front legs ensure stability. Double-tube crossbraces and side leg braces for added safety.

291/4"W x 24"D • Adjustable height: 33"-38" • Seat height: 22" • Seat width: 191/4" • Depth folded: 61/4" • 700-lb. capacity • 30½" lbs. • Black



#71 1978

Oversized

# drive

# ■ Push-down brakes—ideal for patients with limited hand function

Bariatric Safety Rollers Ideal for patients with limited hand function and/or limited cognizance. Applying pressure to handlebar activates braking mechanism. Skid-resistant, non-marring neoprene wheels. Appropriate for both indoor and outdoor use.

25"D • Adjustable width: 24"-30" • Adjustable height: 29"-36" • 1,000-lb. capacity • 29 lbs.

#80711

Specify Black, Burgundy, or Red. Oversized



# ■ Durable versatility for larger patients

Bariatric Rollators Heavy-duty steel construction with wide, deep frame for durability. Removable backrest and flip-up seat make it easy to fold for storage and transport. 71/2" casters and 8" wheels provide added mobility. Heightadjustable handbrakes accommodate wide range of users.

27"W x 291/2"D • Seat: 18"W x 14"D • Seat-to-floor: 22"H • Basket included • 500-lb. capacity • 26 lbs. • Deep Blue #71 3279



#### ■ Extra stability

Heavy-Duty Folding Walkers Doubletube cross brace and side leg braces for extra stability. Dual-release pin for easy folding. Will fit over toilet.

26½"W x 20"D • Adjustable height: 30"-40" • 700-lb. capacity • 10 lbs.

Heavy-Duty Walker Wheels (Not shown). Optional dual 5" front casters and dual 2" rear swivel casters with brake.

WALKER #75709\* WHEELS #75711

\*Additional charges apply if shipped by air.



**Walkers** 

#### ■ 850-lb. capacity

Rigid Bariatric Walkers Non-folding design offers extra rigidity for use where space is not an issue. Durable 1" aluminum tubing for maximum strength.

28"W x 22"D • Adjustable height: 33"-36" • 850-lb. capacity • 12 lbs.

#74870\* WALKER

BASKET, 16"W x 51/2"L x 7"H (NOT SHOWN) #8427

\*Oversized



# drive

# ■ 500-lb. capacity

# **Bariatric Walker Platform Attachments**

Cradles forearm with soft vinyl padding. Large top bracket allows platform attachment to be placed over walker handgrip. Adjustable strap secures arm in place.

500-lb. capacity (for attachment and walker)

Limited lifetime warranty

#70586



# ■ Extend belt by 12"

Bariatric Seatbelt Extenders Attach to seatbelt to extend any belt length by 12". For quick and easy, tool-free seatbelt attachment, use the **Uniloop** to attach a belt to a standard chair, geri-chair, or wheelchair's back.

#79205 SEATBELT EXTENDER

#77716 UNILOOP



# AliMed<sup>®</sup> Inc.

297 High Street, Dedham, MA 02026 800.225.2610 (phone) 800.437.2966 (fax) International: 1.781.329.2900 (phone)

1.781.329.8392 (fax)

8:30ам-6рм EST Mon.-Fri.

EDI capabilities/GHX Partner customerservice@AliMed.com

Publication #7531 Product #11401

©2018 AliMed® Inc. All rights reserved. Printed in the USA.

MINIMUM BILLING International orders (except Canada) require a \$300.00 (U.S.) minimum order.

TERMS Net 15 to established accounts Credit card payments are only accepted at time of order entry. All prices F.O.B. shipping point. Shipment made at prevailing price at time of order. All prices in U.S. currency. Prices are professional wholesale. Patient may order directly; retail pricing applies. Prices, availability, and specs subject to change. Visit AliMed.com for the most current pricing. Items may be discontinued at any time. AliMed reserves the right to substitute similar products to those

4

shown in catalogs at any time. No part may be reproduced without written permission. Overdue accounts are subject to a late-payment fee of 2.0% per month, resulting in an annual rate of 24%. A \$25.00 fee will be charged for returned checks

**CREDIT CARDS** We accept the following:









VOLUME DISCOUNTS Item numbers, sizes, colors, lefts and rights, etc. cannot be assorted for a volume discount. One item #, one style per volume discount order (unless otherwise specified).

SHIPPING We ship FedEx/UPS whenever possible. Some small packages may be sent via USPS. Charges are calculated at time of order and are prepaid and added to invoice. Freight shipments are freight collect. Shipping quotes available by phone upon request. COD orders are not available. Collect shipments are subject to a \$7.50 processing fee per order and can only be processed when items are shipped direct from AliMed's warehouse. Any items shipped from an alternate site will have charges prepaid and added to the invoice. Shipments to HI, AK. and Puerto Rico are sent by 2nd Day Air unless otherwise requested. Shipments to Canada

may incur additional charges, without limitation, duties, taxes, or country-specific fees. International Shipments (except Canada) require a freight quote. Contact our International Department for a quote

**OVERSIZED ITEMS** Subject to additional freight charges. Applies to all orders with oversized items, including contract orders, items with free ground shipping, and free shipping promotions.

**HAZARDOUS ITEMS** Must ship ground and each item is subject to a \$25.00 handling fee. TRUCK SHIPMENTS

# Delivery Inspection Required

**IMPORTANT NOTICE** Products are delivered to your receiving dock. Inside delivery and/ or liftgate services can be arranged for additional charges. All truck shipments must be fully inspected by receiver before signing for the delivery to ensure there is no concealed damage. If you cannot inspect immediately. make a note "pending inspection" with your signature. Any damaged shipment received should be refused by the receiver. These guidelines must be strictly followed in order to receive any credit on shipments made by truck.

**OVERNIGHT TRUCK SHIPMENTS** AliMed does **NOT** provide overnight delivery on orders that require delivery by truck.

# DAMAGED GOODS/SHORT SHIPMENTS

Must be reported within 10 days of receipt. Be sure to note any damage or poor box conditions when signing for packages. If shipment arrives damaged or with parts missing, contact the carrier immediately. Be sure to save product packaging. All shipping charges and risk of loss are F.O.B. shipping point and are the responsibility of the

**RETURNS** For information on our return policy, visit AliMed.com/returns.

GLN #0733657000009

TAX Applies to all orders shipped in AZ, CT, IA, MA, MI, NJ, PA, SC, SD, WA, and WI. If you are tax exempt, please forward a copy of your tax-exempt or resale certificate. If your facility is not in AZ, CT, IA, MA, MI, NJ, PA, SC, SD, WA, or WI, please submit use tax directly to your state

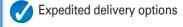
**INSURANCE** Your shipment is 100% insured against loss or damage.

SALES AND SPECIAL PRICING You must use the product numbers in this tabloid to receive special prices. No further discount allowed. All prices are net. AliMed reserves the right to limit quantities and may terminate a sale at any time

# Same-day shipping order by 3PM EST

# You asked...

# We listened!







# Still have questions? Call 800.225.2610

Place your order before 3<sub>PM</sub> ESTif in stock, it ships the same day!

**Contract Pricing Bids:** quotes@AliMed.com